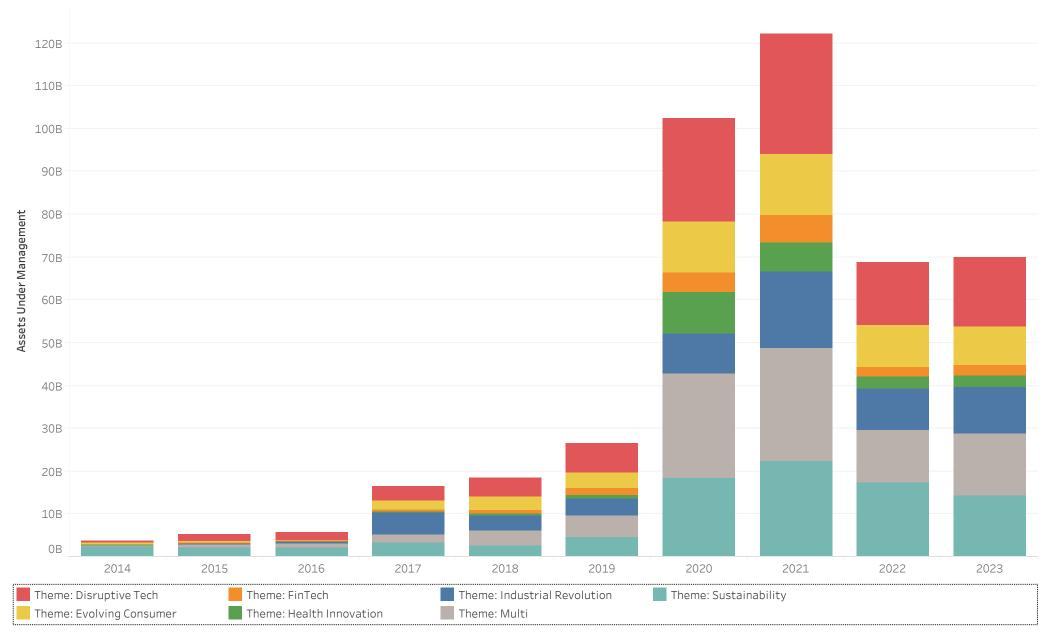




September 19, 2023

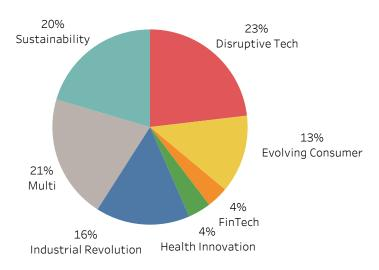
Annual AUM Growth



^{*}Thematic landscape data is represented by Sub-asset class Equity > Thematic composite ETFs according to the ETF Action Classification System. Excludes inverse funds. **Flows delayed one day.



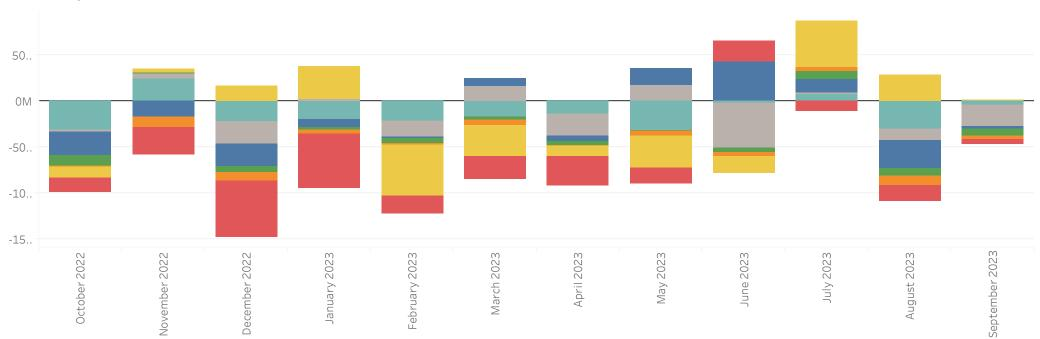
Thematic AUM Makeup



Landscape Assets & Flows

Segment	Funds	AUM	1 Week	3 Month	6 Month	1 Year
Disruptive Tech	34	\$16,196M	(\$40M)	(\$351M)	(\$679M)	(\$2,722M)
Evolving Consumer	40	\$9,053M	(\$5M)	\$699M	\$134M	(\$587M)
FinTech	17	\$2,525M	(\$4M)	(\$110M)	(\$203M)	(\$566M)
Health Innovation	18	\$2,647M	(\$19M)	(\$71M)	(\$224M)	(\$451M)
Industrial Revolution	30	\$10,926M	(\$27M)	(\$164M)	\$407M	(\$414M)
Multi	38	\$14,373M	\$14M	(\$495M)	(\$900M)	(\$648M)
Sustainability	40	\$14,296M	(\$18M)	(\$366M)	(\$850M)	(\$1,820M)

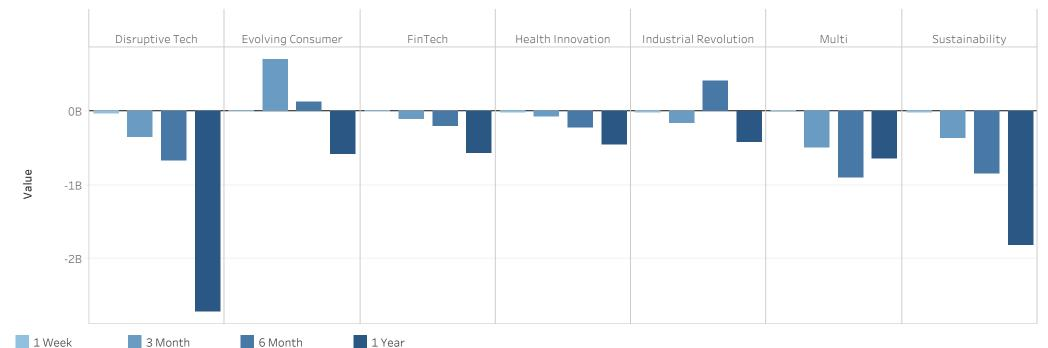
Monthly Flows



^{*}Thematic landscape data is represented by Sub-asset class Equity > Thematic composite ETFs according to the ETF Action Classification System. Excludes inverse funds. **Flows delayed one day.



Flows by Time Frames Bar Chart



Weekly Flows Leaders

		AUM	1 Week
ARKK	ARK Innovation ETF	\$7,798M	\$66M
AIQ	Global X Artificial Intelligence & Technology ETF	\$561M	\$14M
IRBO	iShares Robotics and Artificial Intelligence Multi	\$474M	\$12M
REMX	VanEck Rare Earth/Strategic Metals ETF	\$521M	\$7M
TAN	Invesco Solar ETF	\$1,600M	\$4M
КОМР	SPDR S&P Kensho New Economies Composite ETF	\$1,688M	\$2M
MSOS	AdvisorShares Pure US Cannabis ETF	\$629M	\$2M
THNQ	ROBO Global Artificial Intelligence ETF	\$78M	\$2M
FDIG	Fidelity Crypto Industry and Digital Payments ETF	\$40M	\$2M
INQQ	India Internet & Ecommerce ETF	\$9M	\$1M

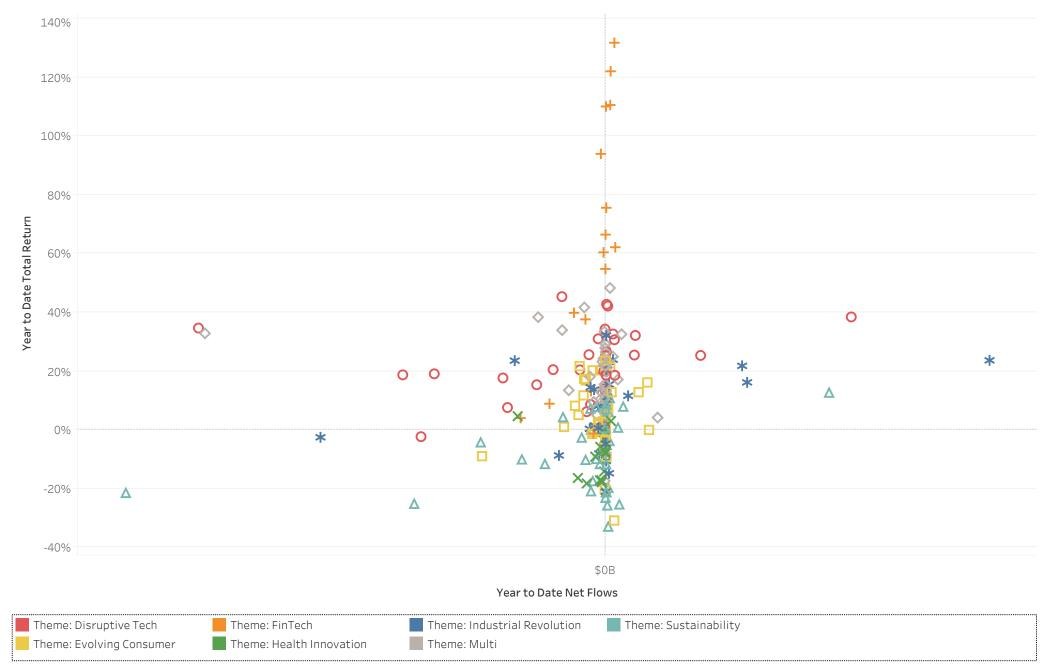
Weekly Flows Laggards

		AUM	1 Week
ARKG	ARK Genomic Revolution ETF	\$1,982M	(\$31M)
CIBR	First Trust NASDAQ Cybersecurity ETF	\$5,180M	(\$30M)
LIT	Global X Lithium & Battery Tech ETF	\$2,767M	(\$25M)
PBW	Invesco WilderHill Clean Energy ETF	\$581M	(\$23M)
IPAY	ETFMG Prime Mobile Payments ETFMG Prime Mobile Pa	\$383M	(\$15M)
ROBO	ROBO Global Robotics & Automation Index ETF	\$1,332M	(\$14M)
BUG	Global X Cybersecurity ETF	\$636M	(\$13M)
BOTZ	Global X Robotics & Artificial Intelligence ETF	\$2,232M	(\$11M)
LEGR	First Trust Indxx Innovative Transaction & Process ETF	\$98M	(\$10M)
ARKW	ARK Next Generation Internet ETF	\$1,382M	(\$9M)

^{*}Thematic landscape data is represented by Sub-asset class Equity > Thematic composite ETFs according to the ETF Action Classification System. Excludes inverse funds. **Flows delayed one day.



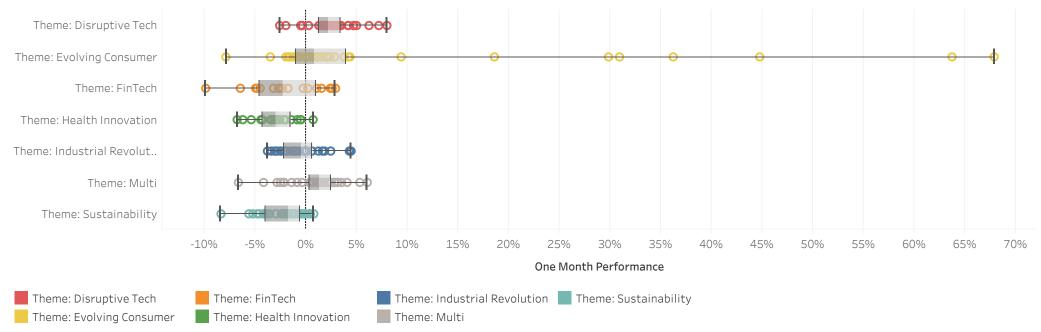
YTD Performance vs YTD Net Flows



^{*}Thematic landscape data is represented by Sub-asset class Equity > Thematic composite ETFs according to the ETF Action Classification System. Excludes inverse funds. **Flows delayed one day.



One Month Performance Ranges - Box & Whisker Plot



One Month Performance Leaders

one mention cromanes readers				
		1 Mo	YTD	
WEED	Roundhill Cannabis ETF	67.86%	12.31%	
MSOS	AdvisorShares Pure US Cannabis ETF	63.71%	16.17%	
MJUS	ETFMG U.S. Alternative Harvest ETF	44.75%	0.00%	
YOLO	AdvisorShares Pure Cannabis ETF	36.22%	-0.91%	
CNBS	Amplify Seymour Cannabis ETF	30.91%	-0.79%	
MJ	ETFMG Alternative Harvest ETFMG Alternative	29.84%	-6.13%	
THCX	AXS Cannabis ETF	18.58%	-20.32%	
POTX	Global X Cannabis ETF	9.38%	-30.84%	
WCBR	WisdomTree Cybersecurity Fund	7.97%	34.32%	
BUG	Global X Cybersecurity ETF	7.18%	18.75%	

One Month Performance Laggards

		1 Mo	YTD
WGMI	Valkyrie Bitcoin Miners ETF	-9.89%	131.82%
RAYS	Global X Solar ETF	-8.39%	-32.93%
PAWZ	ProShares Pet Care ETF	-7.90%	-1.37%
EKG	First Trust Nasdaq Lux Digital Health Solutions ETF	-6.79%	-7.98%
MOON	Direxion Moonshot Innovators ETF	-6.67%	5.46%
ВКСН	Global X Blockchain ETF	-6.48%	93.99%
EDOC	Global X Telemedicine & Digital Health ETF Registered	-6.24%	-18.22%
WNDY	Global X Wind Energy ETF	-5.64%	-25.71%
XDNA	Kelly CRISPR & Gene Editing Technology ETF	-5.40%	-21.23%
CTEC	Global X CleanTech ETF	-5.25%	-20.88%

^{*}Thematic landscape data is represented by Sub-asset class Equity > Thematic composite ETFs according to the ETF Action Classification System. Excludes inverse funds. **Flows delayed one day.



Definitions & Disclosures

Disclaimer of Warranties

Except for the express warranties set forth in the terms of service, all services, including all ETF Action materials, are provided on an "as is," "where is" basis, and ETF Action and its licensors disclaim all representations or warranties, express or implied as to the services. ETF Action and its licensors specifically disclaim all implied warranties of merchantability, fitness for a particular purpose, title and non-infringement, and all warranties arising from course of dealing, usage or trade practice. Without limiting the foregoing, ETF Action and its licensors make no warranty of any kind that the services or ETF Action materials, or any products or results of the use thereof, will meet customer's or any other person's requirements, operate without interruption, achieve any intended result, be compatible or work with any software, system or other services, or be secure, accurate, complete, timely, free of harmful code or error free. All third-party materials are provided "as is" and any representation or warranty of or concerning any third-party materials is strictly between customer and the third-party owner or distributor of the third-party materials.

Additional Disclaimers

The services are not intended and should not be construed as financial or investment advice, a recommendation or promotion. Neither ETF Action nor its licensors shall be responsible for investment decisions, damages, or other losses resulting from use of the services. Past performance does not guarantee future performance. Neither ETF Action nor its licensors shall be considered an "expert" under the securities act of 1933. Neither ETF Action nor its licensors warrant that the services comply with the requirements of the NASD or any similar organization or with the securities laws of any jurisdiction. Any information contained in in the services should not be acted upon without obtaining specific legal, tax, and investment advice from a licensed professional.

Distribution prohibited without prior permission. Full terms of service, including terms of use, copyrights, and disclaimers are available at https://www.etfaction.com/terms.

© Copyright ETF Action, Inc. All Rights Reserved.

Data Reliability and Definitions

ETF Action, LLC believes the information herein to be accurate (at time of publication) and was obtained from reliable sources, but makes no guarantees with respect to its accuracy. Calculations of fundamental data are based on weighted averages of reported results and consensus estimates of current ETF constituents. Valuation data (price/earnings, price/sales, price/cash flow, price/book value) are calculated using per share data divided by current NAV of corresponding ETF. Performance, risk and technical data (moving averages, relative performance, RSI) calculated for specified periods using ETF market price which may differ from net asset value (NAV).

ETF Action Sector Beta Composites represent ETFs that meet stringent criteria surrounding index methodology, liquidity, assets under management, and management fee.

Source Data & ETF Issuer Information FactSet Research Systems



ETF Action is an independent technology and research firm focused on helping advisors build better portfolios, create engaging experiences with their clients, and navigate the vast ETF landscape.

Contact us at:

team@etfaction.com www.etfaction.com

